REVIEW ARTICLE

COHERENCE: BRIDGING PERSONAL, SOCIAL, AND GLOBAL HEALTH

Rollin McCraty, PhD; Doc Childre

Rollin McCraty, PhD, is director of research at the Institute of HeartMath, Boulder Creek, California. **Doc Childre** is chairman and co-chief executive officer of Quantum Intech, Inc, parent company of HeartMath LLC. (*Altern Ther Health Med*. 2010;16(4):10-24.)

Corresponding author: Rollin McCraty, PhD E-mail: rollin@heartmath.org

All nature is a continuum. The endless complexity of life is organized into patterns which repeat themselves—theme and variations—at each level of system. These similarities and differences are proper concerns for science. From the ceaseless streaming of protoplasm to the many-vectored activities of supranational systems, there are continuous flows through living systems as they maintain their highly organized steady states. Even more basic to this presentation than the concept of "system" are the concepts of "space," "time," "matter," "energy," and "information," because the living systems exist in space and are made of matter and energy organized by information.

— James Grier Miller, *Living Systems*, 1978

f the many new scientific perspectives that emerged from the 20th century, one of the most profound is that the universe is wholly and enduringly interconnected and coherent.1-3 Complex living systems, including human beings, are composed of numerous dynamic, interconnected networks of biological structures and processes. Coherence implies order, structure, harmony, and alignment within and amongst systems-whether in atoms, organisms, social groups, planets, or galaxies. Thus, every whole has a relationship with and is a part of a greater whole, which is again part of something greater. In this context, nothing can be considered as separate, alone, or lacking relationships. One of the more surprising findings that has emerged from physics is quantum coherence, which has given rise to the prediction of nonlocality and instantaneous communication between subatomic particles separated by vast distances.¹

Most people know what it feels like to be in harmonious state, the place where our hearts, minds and bodies are united in a feeling of wholeness. This state is often referred to as "the zone," "flow," "oneness," etc. When we are in such states we typically feel connected not only to our deepest selves but to others, even to the earth itself. We call this state of internal and external connectedness "coherence." This overview discusses how increased personal coherence can be achieved as people learn to more consistently self-regulate their emotions from a more intuitive, intelligent, and balanced inner reference and how this state is directly associated with increased intuition and improved health and cognitive functioning. It also describes how coherence is reflected in physiology and objectively measured. The discussion then expands to coherence in the context of families, workplaces, and communities. The article concludes with the perspective that being responsible for and increasing our personal coherence are not only reflected in improved personal health and happiness but also feed into and are reflected in a global field environment. It is postulated that as increasing numbers of people add coherent energy to the global field, it helps strengthen and stabilize mutually beneficial feedback loops among human beings and with the earth itself.

CONCEPT OF COHERENCE

The various concepts and measurements embraced under the term *coherence* have become central to fields as diverse as quantum physics, cosmology, physiology, and brain and consciousness research. Coherence has several related definitions, all of which are applicable to the study of human physiology, social interactions, and global affairs. The most common dictionary definition is "the quality of being logically integrated, consistent, and intelligible," as in a coherent statement.⁴ A related meaning is the logical, orderly, and aesthetically consistent relationship among parts.4 Coherence always implies correlations, connectedness, consistency, and efficient energy utilization. We refer to people's speech or thoughts as coherent if the words fit together well and incoherent if they are uttering meaningless nonsense or presenting ideas that make no sense as a whole. Thus, coherence refers to wholeness and global order, where the whole is greater than the sum of its individual parts. In the example of organizing words into a coherent sentence, the meaning and purpose conveyed by the arrangement of the words is greater than the individual meaning of each word. For any system to produce a function, it must have the property of global coherence, and this is also true for our physical, mental, emotional, and social systems. However, the energy efficiency and degree of coordinated action of any given system can vary widely and do not necessarily result in a coherent output or flow of behavior.

Coherence is also used to describe the coupling and degree

of synchronization between different oscillating systems. In some cases, where two or more oscillatory systems operate at the same basic frequency, they can become either phase- or frequency-locked, as occurs between the photons in a laser.⁵ This type of coherence is called cross-coherence, and this is the type of coherence that most scientists think of when they use the term. In physiology, cross-coherence occurs when one or more of the body's oscillatory systems, such as respiration and heart rhythms, become entrained and operate at the same frequency. However, global coherence does not mean that everyone or all the parts are doing the same thing simultaneously. In complex globally coherent systems, such as human beings, there is an incredible amount of activity at every level of magnification or scale that spans more than two-thirds of the 73 known octaves of the electromagnetic spectrum.⁶ It can appear at one level of scale that a given system is operating autonomously yet is perfectly coordinated within the whole. In living systems, there are microlevel systems, molecular machines, protons and electrons, organs and glands each functioning autonomously, doing very different things at different rates yet all working together in a complex harmoniously coordinated and synchronized manner. If this were not the case, it would be a free-for-all among the body's independent systems rather than a coordinated federation of interdependent systems and functions. Biologist Mae-Wan Ho has suggested that coherence is the defining quality of living systems and accounts for their most characteristic properties, such as long range order and coordination, rapid and efficient energy transfer, and extreme sensitivity to specific signals.⁶

Many contemporary scientists believe that the underlying state of our physiological processes determines the quality and stability of the feelings and emotion we experience. The feelings we label as "positive" actually reflect body states in which "the regulation of life processes becomes efficient, or even optimal, free-flowing and easy."⁷ Indeed, it appears that synchronized activity underlies conscious experience itself. For the brain and nervous system to function, the neural activity, which encodes information, must be stable and coordinated, and the various centers within the brain must be able to dynamically synchronize their activity in order for information to be smoothly processed and perceived.

Our "coherent" perception of an object in the external world actually comes from millions of neurons involved in processing sensory information that are made globally coherent by being brought together and organized into a global conscious experience.⁸ We are conscious not only of external inputs but of ourselves as a coherent whole. In fact, is estimated that 40% to 65% of all activities in the brain are phase-synchronized at any given time.⁹ Coherence in this context is a measure of the correlated activity between brain regions that is orchestrated from direct neural connections between the regions, common input from the thalamus, or other neocortical regions¹⁰; however, cross-coherence also occurs between distant cortical structures that are not interconnected anatomically.¹¹ The degree of coupling, which regulates synchronized activity in the networks, varies depending on the needs of the moment. It is this flexibility that allows us to quickly adapt to changing demands, such as focusing on external sensory input or an internal process. However, if the networks become either excessively coupled or are too loosely coupled, the system is less able to dynamically marshal the appropriate neural support systems it needs to respond to a particular demand.⁸ This is reflected in the alpha rhythm, which increases in amplitude and distribution when the neural populations are more tightly coupled and are not involved in processing information. Under these circumstances, cognitive performance is reduced, especially tasks involving the processing of external sensory information. In terms of optimizing performance, this usually means that one should not be too relaxed (increased coupling) or overly stimulated (decreased coupling) when performing important cognitive tasks.

There are also many examples in physiology where synchronized activity occurs across different time scales, which is characteristic of a globally coherent system. The brain rhythms operate over a wide range of frequencies, yet most of these exhibit various degrees of synchronized activity with the heart, which has a much slower rhythm than the brain. For example, when heart rate increases, the activity and amplitude of the brainwaves also tend to increase. When the heart rhythm is coherent, as described below, there also tends to be an increase in heart-brain synchronization.¹² These are examples of a phase-amplitude relationship between macroscopic physiological rhythms, which reflect the constant intercommunication between different biological rhythms that take place in healthy organisms.⁶

Another aspect of coherence relates to the dynamic rhythms produced by a single oscillatory system. The term *auto-coherence* describes coherent activity within a single system. An ideal example is a system that exhibits sine wave–like oscillations; the more stable the frequency, amplitude, and shape, the higher the degree of coherence. When coherence is increased in a system that is coupled to other systems, it can pull the other systems into increased synchronization and more efficient function. For example, frequency pulling and entrainment can easily be seen between the heart, respiratory, and blood-pressure rhythms, as well as between very low-frequency brain rhythms, craniosacral rhythms, and electrical potentials measured across the skin.^{13,14}

THE COHERENT HEART RHYTHM OF POSITIVE EMOTIONS

We have introduced the term *physiological coherence* to describe the degree of order, harmony, and stability in the various rhythmic activities within living systems over any given time period.¹³ This harmonious order signifies a coherent system whose efficient or optimal function is directly related to the ease and flow in life processes. By contrast, an erratic, discordant pattern of activity denotes an incoherent system whose function reflects stress and inefficient utilization of energy in life processes. Interestingly, we have found that positive emotions such as appreciation and compassion, as opposed to negative emotions such as anxiety, anger, and fear, are reflected in a heart rhythm pattern that is more coherent (Figure 1).^{12,15,1721} The coherent state has been correlated with a

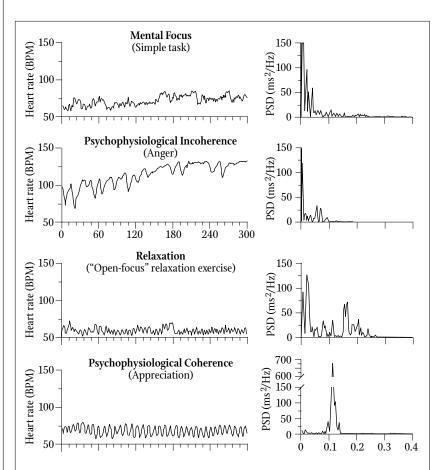


FIGURE 1 Emotions Are Reflected in Heart Rhythm Patterns.

The left-hand graphs are heart rate tachograms, which show beat-to-beat changes in heart rate. To the right are the heart rate variability (HRV) power spectral density (PSD) plots of the tachograms at left. The examples depicted are typical of the characteristic aspects of the more general patterns observed for each state. Mental focus is characterized by reduced HRV. Activity in all three frequency bands of the HRV power spectrum is present. Anger, an example of Psychophysiological Incoherence, characterized by a lower frequency, more disordered heart rhythm pattern, and increasing mean heart rate. As can be seen in the corresponding power spectrum to the right, the rhythm during anger is primarily in the very low frequency region, which is associated with sympathetic nervous system activity. Relaxation results in a higher-frequency, lower-amplitude rhythm, indicating reduced autonomic outflow. In this case, increased power in the highfrequency region of the power spectrum is observed, reflecting increased parasympathetic activity (the relaxation response). Psychophysiological coherence, which is associated with sustained positive emotions (in this example, appreciation), results in a highly ordered, sine wave-like heart rhythm pattern. As can be seen in the corresponding power spectrum, this psychophysiological mode is associated with a large, narrow peak in the low frequency region, centered around 0.1 Hz. Note the scale difference in the amplitude of the spectral peak during the coherence mode. This indicates system-wide resonance, increased synchronization between the sympathetic and parasympathetic branches of the nervous system, and entrainment between the heart rhythm pattern, respiration, and blood pressure rhythms. The coherence mode is also associated with increased parasympathetic activity, thus encompassing a key element of the relaxation response, yet it is physiologically distinct from relaxation because the system is oscillating at its resonant frequency, and there is increased harmony and synchronization in nervous system and heart-brain dynamics.

general sense of well-being, and improvements in cognitive, social, and physical performance. We have observed this association between emotions and heart rhythm patterns in studies conducted in both laboratory and natural settings and for both spontaneous and intentionally generated emotions.^{13,22}

There is abundant evidence that emotions alter the activity of the body's physiological systems and that beyond their pleasant subjective feeling, heartfelt positive emotions and attitudes provide a number of benefits that enhance physiological, psychological, and social functioning.23-25 As coherence tends to naturally emerge with the activation of heartfelt, positive emotions such as appreciation, compassion, care, and love, it suggests that such feelings increase the coherence and harmony in our energetic systems which are the primary drivers of our physiological systems.¹⁹ This increased coherence and alignment in turn facilitate the body's natural regenerative processes. In this context the term energetic systems refers to the functions we cannot directly measure, touch, or see, such as our emotions, thoughts, and intuitions. Although these functions have loose correlations with biological activity patterns, they nevertheless remain covert and hidden from direct observation. Several notable scientists have proposed that such functions operate primarily in the frequency domain outside of time and space and have suggested mechanisms as to how they can interact with biological processes.^{3,26-32}

It is important to note that although changes in heart rate often covary with emotions, our research has found that it is the pattern of the heart's rhythm that is primarily reflective of the emotional state, especially emotions that do not lead to large autonomic nervous system (ANS) activations or withdrawals.^{12,13,22} These changes in rhythmic patterns are independent of heart rate; that is, one can have a coherent or incoherent pattern at higher or lower heart rates. Thus, it is the pattern of the rhythm (the ordering of changes in rate over time) rather than the rate (at any point in time) that is most directly related to emotional dynamics and physiological synchronization. Also, the coherent state is fundamentally different from a state of relaxation, which requires only a lowered heart rate and not necessarily a coherent rhythm.

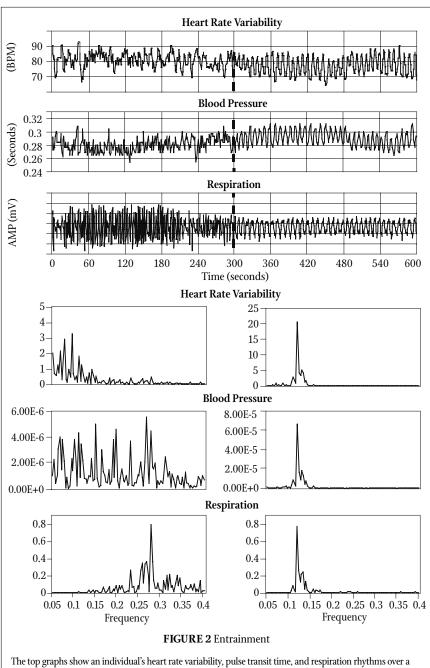
Physiological coherence, also referred to as heart coherence, cardiac coherence, or resonance, is a functional mode measured by

heart rate variability (HRV) analysis wherein a person's heart rhythm pattern becomes more ordered and sine wave–like at a frequency of around 0.1 Hz (10-seconds).¹² The term *physiological coherence* embraces several related phenomena—auto-coherence, cross-coherence, synchronization, and resonance—all of which are associated with increased order, efficiency, and harmony in the functioning of the body's systems. When one is in a coherent state, one experiences increased synchronization and resonance in higher-level brain systems and in the activity occurring in the two branches of the ANS, as well as a shift in autonomic balance toward increased parasympathetic activity. Psychologically, coherence reflects increased emotional and perceptual stability and alignment among the physical, cognitive, and emotional systems (Figure 2). In this regard, coherence and resilience are closely related as each has the quality of being both a process and an outcome as they rely on physiological and psychological processes that create resilient outcomes. In addition, both are states rather then traits that vary over time as demands, circumstances, and level of maturity change.33 Resilience is related to self-management and efficient utilization of energy resources across four domains: physical, emotional, mental, and spiritual (Figure 3). Physical resilience is basically reflected in physical flexibility, endurance, and strength, while emotional resilience is reflected in one's ability to selfregulate the degree of emotional flexibility, positive emotions, and relationships. Mental resilience is reflected in our attention span, mental flexibility, an optimistic worldview, and ability to integrate multiple points of view. Spiritual resilience is typically associated with our commitment to core values. intuition, and tolerance of others' values and beliefs. When we are in a coherent state, the increased physiological efficiency and alignment of the mental and emotional systems accumulates resilience (energy) across all four energetic domains. Having a high level of resilience is important not only for recouping from challenging situations but for preventing unnecessary stress reactions (frustration, impatience, anxiety) that deplete our physical and psychological resources.

HEART RATE VARIABILITY COHERENCE

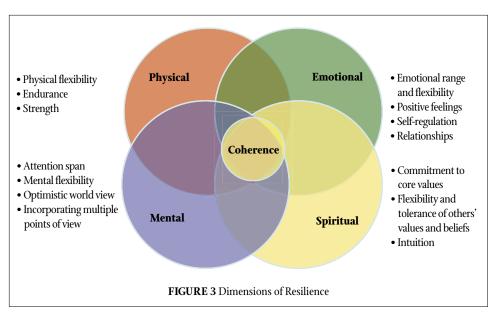
HRV is widely considered a measure of

neurocardiac function that reflects heart-brain interactions and ANS dynamics. All HRV measures are derived from the assessment of the naturally occurring changes in beat-to-beat heart rate. HRV is much more than an assessment of heart rate since it reflects the complex interactions of the heart with multiple body systems.¹² An optimal level of variability within an organism's key regulatory systems is critical to the inherent flexibility and adaptability or resilience that epitomizes healthy coherent func-



The top graphs show an individual's heart rate variability, pulse transit time, and respiration rhythms over a 10-minute period. At the 300-second mark, the individual used the freeze-frame positive emotion refocusing technique, causing these three systems to come into entrainment. The bottom graphs show the frequency spectra of the same data on each side of the dotted line in the center of the top graph. Notice the graphs on the right show that all three systems have entrained to the same frequency.

tion and well-being. While too much instability is detrimental to efficient physiological functioning and energy utilization, too little variation indicates depletion or pathology.³⁴ The amount or range of overall HRV is related to our age, with younger people having higher levels than older ones.³⁴ Low HRV is a strong and independent predictor of future health problems, including all causes of mortality,³⁵ and it is associated with numerous medical conditions.³⁶⁴⁰ HRV is also an important indicator of psychological



an oscillatory system when there is a large sudden increase in amplitude at a specific frequency. The frequency at which this large increase in amplitude occurs is defined as the resonance frequency of the system. Most mathematical models show that the resonance frequency of the human cardiovascular system is determined by the feedback loops between the heart and brain.48,49 In humans and in many animals, the resonance frequency of the system is approximately 0.1 Hz. It is reasonable to conclude that coherence and resonance are characteristic of the natural physiological state associated with heartfelt positive emotions.

resonance. Resonance occurs in

resilience and behavioral flexibility as well as the ability to effectively adapt to changing social or environmental demands.⁴¹ In addition, resting levels of HRV are associated with individual differences in cognitive performance on tasks requiring utilization of executive functions.⁴²

Heart rhythm coherence is reflected in the HRV power spectrum as a large increase in power in the low-frequency (LF) band (typically around 0.1 Hz) and a decrease in power in the very low-frequency (VLF) and high-frequency (HF) bands.^{12, 22} A coherent heart rhythm can therefore be defined as a relatively harmonic (sine wave-like) signal with a very narrow, high-amplitude peak in the LF region of the HRV power spectrum with no major peaks in the VLF or HF regions. Coherence thus approximates the LF/(VLF + HF) ratio (Figure 1).¹³ More specifically, coherence is assessed by identifying the maximum peak in the 0.04-0.26 Hz range of the HRV power spectrum, calculating the integral in a window 0.030 Hz wide centered on the highest peak in that region, then calculating the total power of the entire spectrum. The coherence ratio is formulated as (peak power / (total power -peak power)). Heart coherence is a highly efficient functional mode that is associated with efficient utilization of energy resources and numerous health-related benefits. These include (1) resetting of baroreceptor sensitivity, which is related to shortterm blood pressure control and increased respiratory efficiency43; (2) increased vagal afferent traffic, which is involved in the inhibition of pain signals and sympathetic outflow⁴⁴; (3) increased cardiac output in conjunction with increased efficiency in fluid exchange, filtration, and absorption between the capillaries and tissues⁴⁵; (4) increased ability of the cardiovascular system to adapt to circulatory requirements; (5) increased temporal synchronization of cells throughout the body⁴⁶; and (6) increased synchronization in the reciprocal activity of the branches of the ANS.¹² Thus, coherence results in increased system-wide energy efficiency and metabolic energy savings.45-47

Another aspect of the coherence mode is the phenomenon of

INTUITION: THE CENTRAL ROLE OF THE HEART

There is substantial evidence that the heart plays a unique role in synchronizing the activity across multiple systems and levels of organization.^{12,45,46} As the most powerful and consistent generator of rhythmic information patterns in the body, the heart is in continuous communication with the brain and body through multiple pathways: neurologically (through the ANS), biochemically (through hormones), biophysically (through pressure and sound waves), and energetically (through electromagnetic field interactions). The heart is uniquely well positioned to act as the "global coordinator" in the body's symphony of functions to bind and synchronize the system as a whole. Because of the extensiveness of its influence on physiological, cognitive, and emotional systems, the heart provides a central point of reference from which the dynamics of such processes can be regulated.

Although most discussions of the ANS focus on the efferent (descending) pathways, the afferent (ascending) nerves play a critical role in creating the heart rhythm and thus the coherent state. Although this fact is not well known, 85% to 90% of the nerves in the vagus nerve are afferents, and the cardiovascular afferents send signals to the brain to a much greater extent than other major organs.⁵⁰ Though it is generally known that these afferent signals have a regulatory influence on many aspects of the efferent signals that flow to the heart, blood vessels, and other glands and organs, it is less commonly appreciated that they also have profound affects on the higher brain centers. Cardiovascular afferents have numerous connections to such brain centers as the thalamus, hypothalamus, and amygdala, and they play an important role in determining emotional experience (Figure 4).^{12,44,50:53}

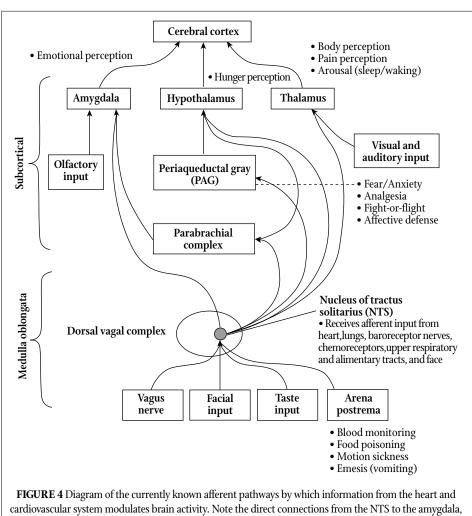
The heart is particularly sensitive and responsive to changes in a number of other psychophysiological systems, especially changes in the activity of either branch of the ANS. The heart's intrinsic network of sensory neurons enables it to detect and respond to variations in hormonal levels in the blood flow and efferent ANS signals.54 In addition to functioning as a sophisticated information-processing and -encoding center,⁵⁵ the heart is also an endocrine gland that produces and secretes hormones and neurotransmitters.⁵⁶⁻⁶⁰ J. Andrew Armour, a leading neurocardiologist, has suggested that the heart's extensive intrinsic nervous system is sufficiently sophisticated to qualify as a "heart brain" in its own right.⁶¹ Its complex circuitry enables it to sense, remember, selfregulate, and make decisions about cardiac control independent of the central nervous system.55,62 The heart's sensory neurons translate hormonal and mechanical information into neurological impulses, which are processed in the intrinsic nervous system and then sent to the brain via afferent pathways in the vagus nerve and spinal column.

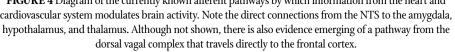
THE INTUITIVE HEART

Given the central role of the heart in creating coherence and positive emotions, it is not surprising that one of the strongest common threads uniting the views of diverse cultures and religious and

spiritual traditions throughout human history has been the universal regard for the human heart as the source of love, wisdom, intuition, and positive emotions. Everyone is familiar with such expressions as "put your heart into it," "learn it by heart," "speak from your heart," and "sing with all your heart"—all of which suggest that the heart is more than just a physical pump that sustains life. What such expressions reflect is something that might be called the "intuitive heart" or "spiritual heart." The intuitive heart is what people have associated with their "inner voice" throughout history. Each year, more and more people are including the practice of "listening" to their hearts for inner guidance or to what some refer to as their "higher power"—a source of wisdom and intelligence. In research conducted in our laboratory, we found that coherence is of prime importance in connecting us with our intuitive inner guidance.^{63,64}

There is compelling evidence to suggest that the heart's energy field (energetic heart) is coupled to a field of information that is not bound by the classic limits of time and space. This evidence comes from a rigorous experimental study that investigat-





ed the proposition that the body receives and processes information about a future event before the event actually happens.^{63,64} The study's results provide surprising data showing that both the heart and brain receive and respond to pre-stimulus information about a future event. Even more tantalizing are indications that the heart receives intuitive information before the brain does and that the heart sends a different pattern of afferent signals to the brain, which modulates the frontal cortex. In addition, when study participants were in a positive emotiondriven coherent state prior to the experimental protocols, they were significantly more attuned to the information from the heart.⁶⁴ This suggests that the heart is directly coupled to a subtle energetic field of information that is entangled in and interacts with the multiplicity of energetic fields in which the body is embedded—including that of the quantum vacuum.

What is meant by terms such as *the intuitive heart* or *heart intelligence* is that the energetic heart is coupled to a deeper part of oneself. Many call this their "higher power" or their "higher capacities." This is what the physicist David Bohm calls our

implicate order and undivided wholeness.1 When we are heartcentered and coherent, we have a tighter coupling and closer alignment with our deeper source of intuitive intelligence.64 There is an increased flow of intuitive information that is communicated via the emotional energetic system to the mind and brain systems, resulting in a stronger connection with our "inner voice." From this perspective, the practice of heart coherence offers increased ratios of access to the largely untapped potential for bringing our mental and emotional faculties into greater balance and self-directed control. Practicing shifting to a more coherent state increases intuitive awareness and leads to shifts in perception and worldviews from which better informed and more intelligent decisions can be made. This, in turn, has profound health and wellness benefits but can also help people more successfully make business decisions. In a study of repeat entrepreneurs, using electrophysiological measures of intuitive perception, shifts in autonomic system (HRV) activity which were predictive of the future outcome occurred 6 to 7 seconds before the actual outcome of the investment choice was known.65

ESTABLISHING A NEW BASELINE

Shifting a system into a more coherent mode requires effort and energy, especially when we first become familiar with the state and overcoming the inertia of our well-established baseline modes. However, there is also evidence that the ongoing practice of coherence-building techniques facilitates a repatterning process in the neural architecture where coherence becomes established as new, stable baseline reference or norm. Self-regulation of emotions and stress responses then becomes increasingly familiar and, eventually, automatic.12,18,66 This makes it easier for individuals to maintain their "center," which increases their mental and emotional flexibility and capacity to remain in charge of themselves, which is the essence of resilience. Such flexibility and resilience can dramatically reduce stress-related energy drains during day-to-day activities and interactions, even in the midst of more stressful or challenging situations. The occurrence of such a repatterning process is supported by electrophysiological evidence demonstrating a greater frequency of spontaneous (without conscious practice) periods of heart rhythm coherence in individuals who have practiced coherence-building techniques.⁶⁷ In the HeartMath (HM) certification program for health-care professionals, one of the primary goals is helping patients establish a new physiological and psychological baseline of self-regulation and coherence. Without this baseline shift, it is extremely difficult, if not impossible, to achieve sustained behavioral change or, in patients with hypertension, reductions in blood pressure.

INCREASING COHERENCE

Within each individual, the level of stress and degree of global and heart coherence fluctuate from day to day, as does the quality or thoughts and emotions.¹³ In varied ways, we all strive to increase ease and flow in our lives and decrease the chaos within and around us. Many are intuitively aware of the interconnections between our thoughts, emotions, and physical processes

and make conscious efforts to increase personal, social, and global balance and coherence through such activities as prayer, meditation, and focused intentions. However, a good portion of people's meditation or prayer time is often spent trying to calm down, get focused, and quiet the mind, leaving little time and energy for reflective insight.

The accelerating pace of change, stress, and social incoherence in much of the world makes it difficult for many to maintain personal health, stay focused, and carry out their positive intentions. Effectively dealing with stress and establishing a new baseline involves learning to recognize and consciously shift the ongoing emotional undercurrents (judgment, negative projection, insecurity, worry) that create incoherence and waste energy and learning to increasingly replace these feelings with more positive, regenerative attitudes and perceptions. A series of tools and techniques, collectively known as the HM System, were developed by Doc Childre and his associates at the Institute of HeartMath to provide a systematic process that enables people to shift into the coherent state and increase their resilience and ability to better self-regulate stress and improve performance.68-70 Many of these techniques include the intentional generation of a heartfelt positive emotional state combined with a shift in attentional focus to the area of the heart (where many people subjectively experience positive emotions). This shift in feeling allows the coherence mode to emerge naturally and helps to reinforce the inherent associations between physiological coherence and positive feelings.

We have found self-regulation of emotional experience and increasing the ratio of positive to negative emotions to be a very effective approach to reducing stress and increasing coherence and resilience. The association between positive states and coherence was also illustrated in a study of Buddhist monks. While meditating on generating compassionate love, the monks tended to exhibit increased coherence. Another study found that more advanced Zen monks tended to have highly coherent heart rhythms in their resting state, while the novices did not.47 This does not imply, however, that all meditation or relaxation approaches lead to coherence; as we and others have observed, approaches that focus attention to the mind in general do not induce coherence unless the state is driven by a focus on breathing at a 10-second rhythm. One study found that a coherent rhythm could be induced by rhythmically reciting rosary or bead prayers and yoga mantras but not by random verbalization or breathing. This study also found that passively listening to music in which the tempo of the rhythm (rather than the style) was the main determinant inducing the coherent state. The authors of the study ascribed the mechanisms of these finding to the participants changing their breathing patterns to a rhythm of six cycles per minute. They concluded that the rhythm of mantras and rosary prayers were intentionally created to induce breathing patterns that induce coherent heart rhythms by people who had an intuitive understanding of the benefits of this inner rhythm.⁷¹ Although respiration can clearly be used to increase coherence at the physiological level72 but given our findings that emotional shifts also lead to increased coherence independent of conscious shifts in breathing,^{13,22} it is also likely that prayers and mantras can induce coherence in ways beyond that of the breathing associated with their recital. It has also been shown that tensing the large muscles in the legs in a rhythmical manner at a 10-second rhythm can induce a coherent rhythm.⁷³

Paced breathing at a 10-second rhythm (0.1Hz) is a common approach to inducing a physiologically coherence state.⁷² This is because we have conscious control over our breathing rate and depth and can therefore use them to modulate the heart rhythm and induce coherence. When we use breathing to help shift into the coherent state, it changes the afferent neural patterns sent to the brain centers that regulate autonomic outflow, emotion, and cognitive processes.¹² Thus, breathing exercises are effective primarily due to the modulation of the heart's rhythmic patterns. While rhythmic breathing methods are an effective way to induce heart rhythm coherence, cognitively directed paced breathing is difficult for many people to maintain. Most can do so for about 1 minute before it becomes uncomfortably distracting. In the laboratory at the HM research center, we have found that when people are able to activate a heartfelt positive emotion rather than focusing on a specific breathing rhythm, they typically enjoy the experience more and are able to maintain coherence for extended periods. However, some individuals, especially those who are first learning the self-regulation techniques, cannot make the shift into coherence by activation of a positive emotion alone. In these instances, paced breathing is an effective way to facilitate the shift, and for this reason, the HM techniques include a heartfocused breathing component combined with the activation of a positive feeling.

HEART RATE VARIABILITY COHERENCE FEEDBACK

Learning self-regulation skills can be facilitated with the use of heart rhythm coherence feedback monitors. A number of HRV coherence training systems are available and have become increasingly used in many health care, law enforcement, corporate, military, and educational settings. Most of the systems use a pulse sensor as a noninvasive measurement of the beat-to-beat heart rate. Two systems—the emWave DeskTop available from HM and a system from Wild Divine (San Diego, California)—display the heart rhythm in real time and record the level of heart rhythm coherence achieved. HM also offers a portable handheld device for home and mobile uses. HRV coherence or resonance feedback has been shown to significantly improve outcomes in a number of clinical populations with posttraumatic stress disorder (PTSD),^{74,75} depression,^{76,77} asthma,^{43,47,78,79} congestive heart failure,^{80,81} hypertension,⁶⁶ anxiety, fibromyalgia,⁸² and insomnia.⁸³

COHERENCE AND COGNITIVE PERFORMANCE: THE HEART RHYTHM COHERENCE HYPOTHESIS

Over the years, we have received numerous reports that coherence training has improved performance in a wide range of cognitive capacities, both short- and long-term. These include tasks requiring eye-hand coordination, speed, and accuracy, and coordination in various sports as well as cognitive tasks involving executive functions associated with the frontal cortex, such as maintaining focus and concentration, problem solving, selfregulation, and abstract thinking.

Some of the most seminal work on heart-brain interactions was conducted by John and Beatrice Lacey, who were the first to postulate a causal role of the cardiovascular system in modulating perceptual and sensory-motor performance.^{84,86} They suggested that the cardiovascular system modulates cortical functions via afferent input from the baroreceptors in the heart, aortic arch, and carotid arteries.^{84,87} The primary focus of their research was on the activity occurring within a single cardiac cycle, and although they were able to confirm that the heart's activity modulated cognitive performance, later studies produced inconsistent results. The inconsistency was resolved by Wölk and Velden at the University of Osnabrück in Germany, who showed that cognitive performance actually fluctuated across the entire cardiac cycle at a rhythm around 10 Hz. They updated the hypothesis by showing that the influence on cortical function was mediated via a synchronizing affect on the neurons in the thalamus, which in turn synchronizes global cortical activity.84-86,88-90 They also found that it is the pattern and stability (the rhythm) of the afferent input within the cardiac cycle, rather than the number of neural bursts, that are important.55

Further research in neurocardiology has established that the interactions between the heart and brain are much more complex than previously thought and that patterns of afferent activity occur over time scales ranging in milliseconds to minutes and not just within a single cardiac cycle.^{89,90} The heart's intrinsic nervous system has both a short-term and long-term memory capacity that affects afferent rhythms related to both mechanical factors (pressure, HR, and rate of change) occurring over milliseconds (single cycle) and activity related to hormonal and mechanical factors that operate over seconds to minutes.^{55,62,91} This led our research team to postulate that the organization of the heart's rhythmic activity over longer time scales could also have a directly affect on cognitive processes. We called this the heart rhythm coherence hypothesis.¹² It postulates that the pattern and stability of beat-to-beat changes in heart rate encode information over macroscopic time scales that can influence cognitive performance and emotional experience. Several studies have since indicated that heart rhythm coherence is indeed associated with significant improvements in cognitive performance.12,90,91 Significant outcomes have been observed in discrimination and reaction time experiments and more complex domains of cognitive function, including memory and academic performance.^{12,65} One study found that being in a state of coherence for 5 minutes prior to a discrimination task produced a sixfold greater improvement in performance than the performance fluctuations typically observed within a single cardiac cycle. It also showed the predicted carryover effect of being in the coherence mode on subsequent cognitive performance as well as a significant correlation between participants' heart rhythm coherence and performance.¹²

A study conducted in the United Kingdom found that regular practice of the coherence-shifting techniques to self-regulate stress enhanced a broad range of cognitive functions, including longterm memory, which also correlated with improvements in participants' coherence measures. In a study of US high school students, a significant reduction in test anxiety and higher test scores were observed in students who had learned coherence-building techniques.⁶⁷ In a UK study that directly assessed cognitive performance, there was a wide range of significant improvements in middle school students with clinically diagnosed attention-deficit hyperactivity disorder.⁹³ In another conducted at the Veterans Affairs facility in Columbia, South Carolina, with soldiers who had recently returned from Iraq and were diagnosed with PTSD, a relatively short period of coherence biofeedback training resulted in significant improvements in cognitive functions, especially in the ability to self-regulate and inhibit negative responses, which again correlated with coherence measures.92 Another recent study with pilots engaging in flight simulator tasks found an association between both self-report and expert ratings on task load and task performance and heart rhythm measures.⁹⁴ Thus, the coherence mode promotes a calm, emotionally balanced yet alert and responsive state that is conducive to cognitive and task performance, including problem solving, decision making, and activities requiring perceptual acuity, attentional focus, coordination, and discrimination.

HEALTH AND WELLNESS BENEFITS OF COHERENCE

Interventions utilizing the HM self-regulation techniques and HRV coherence feedback technology to reduce stress have significantly improved key markers of health and wellness, including immune function,^{95,96} ANS function and balance,^{13,22} and significant reductions in stress hormones.⁹⁷ A study of California correctional officers with high workplace stress found reductions in total cholesterol, glucose, and both systolic and diastolic blood pressure (BP), as well as significant reductions in overall stress, anger, fatigue, and hostility resulting in projected savings in annual health care costs of \$1179 per employee.98 Another workplace study of employees with a clinical diagnosis of hypertension showed significant reductions in BP and a wide range of stress measures.⁶⁶ A study conducted at Stanford University of patients with congestive heart failure showed significantly improved functional capacity and reduced depression,⁸¹ and a study of diabetes patients found improved overall quality of life and glycemic regulation, which correlated with use of the self-regulation techniques.99

Psychophysiologist Paul Lehrer, PhD, has shown that HRV feedback to facilitate a state of physiological coherence (which he calls "resonance") resulted in lasting increases in baroreflex gain, independent of respiratory and cardiovascular changes.⁴⁷ In a large controlled study in patients with asthma, those using the HRV resonance training had improved lung function, decreased symptoms, and no asthma exacerbations and were able to reduce steroid medications.⁷⁹ In other studies, Lehrer demonstrated that the pulmonary function improvements occurred in both older and younger patients even though older individuals have lower HRV⁴³ and that the improvements occur with HRV biofeedback training but not with relaxed breathing or muscle tension relaxation.¹⁰⁰ He also published a report of 20 case studies that showed uniform improvements in pulmonary function in children with asthma.⁷² Lehrer also showed improvements in a controlled study of patients with multiple unexplained symptoms and depression¹⁰¹ and improvements in patients with fibromyalgia⁸² and major depression.⁷⁷

A number of significant outcomes were found in two recent workplace pilot studies of utility line workers and employees of an online travel company. These studies focused on reducing stress and metabolic syndrome risk factors with the HM selfregulation techniques combined with HRV coherence feedback. In both studies, there were significant reductions in organizational stress (life pressures, relational tensions, work-related stress); emotional stress (anxiety, depression, anger); and stress symptoms (fatigue, sleep headaches, etc) and significant increases in emotional vitality (emotional vitality, contentment, etc). In both studies, there were also reductions in the number of participants who were classified as having metabolic syndrome. In the utility company cohort, total cholesterol and low-density lipoprotein cholesterol were significantly reduced, and the travel company cohort had significant reductions in both systolic and diastolic BP and triglycerides (manuscript in preparation). In a study undertaken with pastors from the Reformed Church of America who were spread across the United States, a certified health coach taught the HM techniques in six phone sessions. Participants also used a handheld coherence feedback device (emWave Personal Stress Reliever) to support learning of the stress self-regulation tools. In addition to a number of significant improvements in stress and well-being measures, an independent analysis of data revealed that the HM group showed an overall decrease in health care costs of 3.8% (resulting in an annual cost savings of \$585 per participant), while the control group had a 9% increase in health care costs. The largest reduction in costs was related to improvements in hypertension.¹⁰²

In terms of healthier psychological and emotional functioning, significant reductions in stress, depression, anxiety, anger, hostility, burnout, and fatigue and increases in caring, contentment, gratitude, peacefulness, resilience, and vitality have been measured across diverse populations.^{81,103-107} Most people report that that when they are in the coherent state, they experience a sense of connectedness with their heart intuition, greater clarity on troublesome issues, a reduction in inner "mental noise" associated with stress, and a deeper sense of well-being.

COHERENCE AT THE SOCIAL AND GLOBAL LEVELS

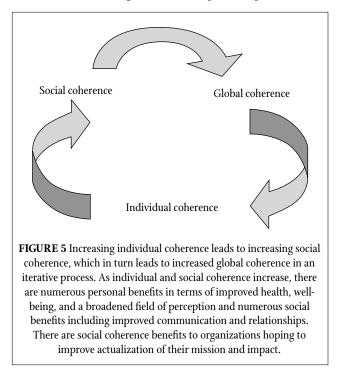
Social coherence relates to pairs, family units, groups, or larger organizations in which a network of relationships exists among individuals who share common interests and objectives. Social coherence is reflected as a stable, harmonious alignment of relationships that allows for the efficient flow and utilization of energy and communication required for optimal collective cohesion and action.¹⁰⁸ There are, of course, cycles and variations in the quality of family, team, or group coherence similar to variations in an individual's coherence level. Coherence requires that group members are attuned and emotionally aligned and that the group's energy is globally organized and regulated by the group as a whole.¹⁰⁸ Group coherence involves the same principles of global coherence described earlier in this article, but in this context it refers to the synchronized and harmonious order in the relationships between and among the individuals rather than the systems within the body. The principles, however, remain the same; in a coherent team, there is freedom for the individual members to do their part and thrive while maintaining cohesion and resonance within the group's intent and goals. Conversely, when relations are discordant and social organization is incoherent, not only is optimal action not possible but psychosocial dysfunction and instability are likely consequences.³¹ Just as individual incoherence leads to pathologies within the individual, group incoherence leads to social pathologies—violence, abuse, terrorism, etc. There is a feedback loop between the individuals in any group and the group's level of coherence. When individuals are not well self-regulated or are acting in only their own best interests without regard to others, it generates social incoherence. Stressful or discordant conditions in a given group act to increase emotional stress among its members. Unfortunately, social incoherence is characterized by a lack of unity, common purpose, peace, and harmony in or among families, neighbors, or employees in workplace environments.⁴⁹ Consequently, the need for mental and emotional self-management and high-quality social coherence is greater now than ever.

BASIC SOCIAL COHERENCE

There are obvious benefits to interacting and working with individuals who have a high level of personal coherence. When members of any work group, sports team, family, or social organization get along well, there is a natural tendency toward good communication, cooperation, and efficiency. One of the main sources of stress and incoherence stems from communication problems with coworkers, family members, or teammates. When individuals maintain relationships over extended periods, a "surface level" of cooperation and harmony usually develops wherein people are basically civil and cooperative. This can be considered the basic functional level of coherence necessary for a group to endure and accomplish goals; however, in most groups, many of the individuals have anxieties, judgments, frustrations, and preconceptions of each other or other teams that remain unspoken and beneath the surface. These unsaid feelings are unconsciously communicated and create energetic separations or "closed hearts" and result in miscommunication and other relational problems. It has also become apparent that social incoherence not only influences the way we feel, relate, and communicate with one another, it also impacts physiological processes that directly affect health. Numerous studies have found that people undergoing social and cultural changes or living in situations characterized by social disorganization, instability, isolation, or disconnectedness are at

increased risk for acquiring many types of disease.¹⁰⁹⁻¹¹³ James Lynch, PhD, provides a sobering statistic on the impact of social isolation on individuals. His research on social isolation shows that loneliness produces a greater risk for heart disease than smoking, obesity, lack of exercise, and excessive alcohol consumption combined.¹¹⁴ Unfortunately, in today's world, many people are far more socially isolated today than they were in the past. On the other hand, there is abundant literature showing that close relationships and social networks are highly protective. Numerous studies of diverse populations, cultures, age groups, and social strata have shown that individuals who are involved in close and meaningful relationships have significantly reduced mortality, reduced susceptibility to infectious and chronic disease, increased mortality, improved recovery from post–myocardial infarction, and improved outcomes in pregnancy and childbirth.¹¹⁵⁻¹¹⁷

There are times when an external event such a natural disaster brings groups, neighborhoods, and communities to an increased level of cooperation, where the usual separations and self-centered behaviors give way to more care and compassion. Events such as these tend to open people's hearts, bring people together, and lead them to give to and sacrifice for others so as to benefit the community. After experiencing such an event, people often are amazed at what they were able to accomplish and the lasting friendships and bonds that they forged. However, as time passes and normalcy returns, the community spirit that was ignited by a dramatic event fades as people revert to their familiar, comfortable operational baselines. Fortunately, organizations, teams, and communities hoping to increase cooperation and harmony do not have to wait for disaster to strike. There are practical steps and practices that can be taken to build and stabilize group coherence and resilience. Increasing numbers of hospitals, corporations, mili-



tary units, schools, and athletic teams are actively working toward increasing their group coherence. Such collective coherence is built by working first at the individual level. As individuals become more capable of self-management and establishing heart coherence, the group increases its collective coherence and can achieve its objectives more effectively (Figure 5).

Various organizations have found that interventions providing stress and emotional self-regulation skills combined with heart rhythm coherence training result in improved workplace communication, satisfaction, productivity, innovative problem solving, and reduced employee turnover, which can translate into a significant return on investment not only financially but socially.¹¹⁸ For example, hospitals implementing HM programs have seen increased personal, team, and organizational coherence. The measures most often assessed are staff retention and employee satisfaction. Cape Fear Valley hospital system in Cape Fear, North Carolina, reduced nurse turnover from 24% to 13%, and Delnor Community Hospital in Chicago saw a similar reduction from 27% to 14%, as well as a dramatic improvement in employee satisfaction-results that have been sustained over an 8-year period. Similarly, Duke University's Health System reduced turnover from 38% to 5% in its emergency services division. An analysis of the combined psychometric data from 3129 matched pre-post HM coherence trainings found that fatigue, anxiety, depression, and anger were reduced by almost half. Another workplace study conducted in a large chain of retail stores with in-store pharmacies that employed 220 pharmacists across multiple locations found a reduction is medical errors ranging from 40% to 71%, depending on the store location.¹¹⁹

The benefits of increasing coherence in education are evident from several studies. For example, a large multimethods study involving 10th-grade students in two large California high schools found that a self-regulation skills and coherence training curriculum taught by teachers significantly reduced test anxiety and negative affect, emotional discord, and interactional difficulty while also significantly increasing positive class experience and elevating English and math test scores.¹²⁰ Students in this study were more aware of others' feelings and better able to avoid arguments and fights. The study also included a subsample of 140 students who were part of an electrophysiology study where their HRV was assessed. The results showed improvements across all HRV measures, indicating that the intervention group had learned how to better manage their emotions and to selfactivate the coherence state under stressful conditions; in addition, these students had shifted their baseline, increasing HRV and HRV coherence even without conscious use of the selfregulation tools.67

HIGH GROUP COHERENCE: ENERGETIC INTERACTIONS

Anyone who has watched a championship sports team or experienced an exceptional concert knows that something special can happen in groups that transcends their normal performance. It seems as though the players are in sync and communicating on an unseen energetic level. Many teams, including Olympic and professional sports teams and special forces military units, understand the importance of team coherence. While they may refer to coherence as "team spirit" or "bonding," they instinctively know there is a palpable "team energy" that affects a team's performance. Such elite teams pay close attention to the group's cohesion, and team leaders actively take steps to resolve any interpersonal conflicts or distortions that may hinder or erode it. They know that internal group discord or conflict have a negative impact on the team.

A growing body of evidence suggests that an energetic field is formed between individuals in groups through which communication among all the group members occurs simultaneously. In other words, there is a literal group "field" that connects all the members. Sociologist Raymond Bradley in collaboration with neuroscientist Karl Pribram developed a general theory of social communication to explain the patterns of social organization common to most groups independent of size, culture, degree of formal organization, length of existence, or member characteristics.¹⁰⁸ They found that most groups have a global organization and a coherent network of emotional energetic relations interconnecting virtually all members into a single multilevel hierarchy. By mapping all possible relationships between each pair of members in a group, they found a direct relationship between the number and structure of reciprocated positive emotional bonds and control or power relations among the members that predicted group stability and performance 2 years later.¹⁴ The model that best fits the data was one based on a field concept where information about the group as a whole was distributed to all members is such a way that information about the group's global organization could be obtained from any member within the field—a collective consciousness or a "social hologram."¹⁰⁸ It requires energy to shift a system into a more coherent mode, and the key to creating stable, coherent groups is related to establishing positive emotions and dissipating negative emotional tensions, interpersonal conflicts, and other stressors among the individuals in that group.

Research conducted in our laboratory has confirmed the hypothesis that when an individual is in heart coherence, the heart radiates a more coherent electromagnetic signal into the environment that can be detected by nearby animals or the nervous systems of other people.¹⁵ Of all the organs, the heart generates the largest rhythmic electromagnetic field, one that is approximately 5000 times stronger than that produced by the brain.¹²¹ This field can be detected several feet from the body with sensitive magnetometers.⁹⁷ This magnetic field provides a plausible mechanism for how we can "feel" or sense another person's presence and emotional state independent of body language or other factors.¹⁷

We have found that there is a direct relationship between the heart rhythm patterns and the spectral information encoded in the frequency spectra of the magnetic field radiated by the heart. Thus, information about a person's emotional state is encoded in the heart's magnetic field that is communicated throughout the body and into the external environment.⁹⁷ In essence, it appears that a bioenergetic communication system may indeed exist which serves to "inform" function and behavior in highly coherent groups. Further support for this hypothesis is provided in a study examining the possibility that people trained in achieving high states of heart coherence could facilitate coherence in other people in close proximity. The results showed that the coherence of untrained participants was indeed facilitated by others who were in a coherent state. In addition, evidence of heart rhythm synchronization among group participants was revealed through several evaluation methods, and higher levels of coherence correlated to higher levels of synchronization among participants.¹²² In addition, there was a statistical relationship between this synchronization and relational measures (bonding) among the participants. The authors concluded that "evidence of heart-to-heart

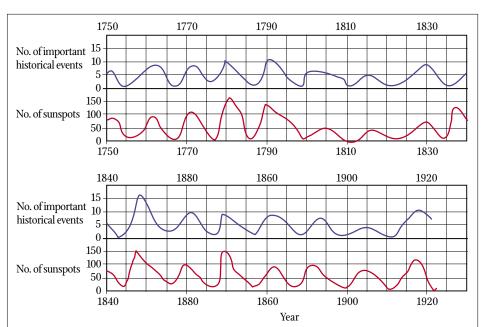


FIGURE 6 Created from data provided in the translation of Alexander Tchijevsky's paper "Physical factors of the historical process."¹²⁷ In the graph, the number of important historical events is plotted in blue on top, the number of sunspots below in red. Tchijevsky constructed an Index of Mass Human Excitability (published in Russian, 1926). The histories of 72 countries were compiled and plotted against the sunspot activity from 1750 to 1922. Tchijevsky found that 80% of the most significant human events occurred during the approximately 5 years of maximum solar activity. He also found that 80% of the most significant human events occurred during the 5 years or so of maximum sunspot activity. A solar maximum can increase human warfare activity as well as human creativity.

synchronization across subjects was found which lends credence to the possibility of heart-to-heart bio-communications."

GLOBAL COHERENCE

This article began with the statement that the universe is enduringly coherent and interconnected and that every "whole" is a part of a greater whole. The article discussed the critical importance of coherent communication and order across levels of scale and time for healthy function-in fact, for the preconditions of life itself. Humans are embedded within social networks that exist on the earth, which is part of the solar system. Therefore, it should not be surprising that human physiological rhythms and global behaviors are synchronized with solar and geomagnetic activity.^{123,124} Historically, cultures such as the Egyptian, Hopi, ancient Indian, and ancient Chinese believed that the sun could influence their collective behavior. The first scientific evidence of this belief was provided by Alexander Tchijevsky, a Russian scientist who noticed that in World War I, more severe battles occurred during peak sunspot periods. He conducted a thorough study of global human history and constructed an Index of Mass Human Excitability dating back to 1749, which he then compared to the solar cycles over this time period (Figure 6).¹²⁵ Since his pioneering work, energetic influxes from solar and geomagnetic fields have been associated with numerous aspects of human health and wellness, both positive and negative.¹²⁴⁻¹²⁷ The scientific community and the media tend to focus on negative correlations, such as societal conflicts, crime, terrorism, traffic accidents, mortality from heart attacks and strokes, etc. However, the greatest levels of human flourishing also occur during these cycles.¹²⁸

The Global Coherence Initiative (GCI; www.glcoherence. org) is a science-based organization focused on examining the interactions between humans and the earth's energetic fields.¹²⁹ One of the project's hypotheses is that the earth's magnetic and geomagnetic fields created in the ionosphere in turn create bidirectional feed-forward and feedback loops with the collective emotional energy of humanity. More and more people are realizing that solar and universal energetic influxes are part of a natural cycle with potential benefits to humanity. Yet people have a responsibility for their own energy and how it can be used to create deeper connections and more caring interactions with others and with the earth itself, including all living entities.

There is substantial evidence of a global field effect when large numbers of people have similar emotional responses to events or organized global peace meditations. Research conducted by the Global Consciousness Project, which maintains a worldwide network of random number generators, has found that human emotionality affects the randomness of these electronic devices in a globally correlated manner.¹³⁰ One of the goals of GCI is to test the hypothesis that large numbers of people intentionally generating positive emotions from a heart-coherent state can modulate the earth's energetic and geomagnetic fields.¹³¹ If, as some contend, all living systems are indeed interconnected and communicate with each other via biological and electromagnetic fields, it stands to reason that humans can work together in a cocreative relationship to consciously increase global coherence. This can only occur when enough individuals and social groups increase their coherence baseline and utilize that increased coherence in innovative problem solving and intuitive discernment for addressing social, environmental, and economic problems. In time, global coherence will be indicated by countries adopting a more coherent planetary view. At this level of scale, social and economic oppression, warfare, cultural intolerance, crime, and disregard for the environment can be addressed meaningfully and successfully.

CONCLUSION

Most people know what it feels like to be in harmonious state, the place where our hearts, minds, and bodies are united in a feeling of wholeness. We speak of this variously as "the zone," "flow," "oneness," etc. When we are in this state, we feel connected not only to our deepest selves but to others-past, present, and future-and to all living plants and creatures and even to the cosmos itself. We call this state of internal and external connectedness "coherence." Increased personal coherence can be achieved as people learn to more consistently self-regulate their emotions from an intuitive, intelligent, and balanced inner reference. When more individuals in families, workplaces, and communities increase and stabilize their coherence baselines, it can lead to increased social and global coherence, which is further stabilized through self-reinforcing feedback loops. Being responsible for and increasing our coherence baseline is not only reflected in our personal health and happiness but also in the global field environment, which helps strengthen a mutually beneficial feedback loop between human beings and the earth itself.

REFERENCES

- Bohm D, Hiley BJ. The Undivided Universe: An Ontological Interpretation of Quantum Theory. Abingdon, UK: Routledge; 1993.
- Laszlo E. The Interconnected Universe: Conceptual Foundations of Transdiciplinary Unified Theory. Singapore: World Scientific Publishing Co; 1995.
- Laszlo E. Quantum Shift in the Global Brain: How the New Scientific Reality Can Change Us and Our World. Rochester, VT: Inner Traditions; 2008.
- Coherence. Stein J, ed. *The Random House College Dictionary*. New York, NY: Random House; 1975:261.
- Strogatz S, Stewart I. Coupled oscillators and biological synchronization. Sci Am. 1993;269(6):102-109.
- Ho MW. The Rainbow and the Worm: The Physics of Organisms. Singapore: World Scientific Publishing Co; 2005.
- 7. Damasio A. Looking for Spinoza: Joy, Sorrow, and the Feeling Brain. Orlando, FL: Harcourt; 2003.
- Ratey JJ. A User's Guide to the Brain: Perception, Attention, and the Four Theaters of the Brain. New York, NY: Pantheon Books; 2001.
- John ER. From synchronous neuronal discharges to subjective awareness? Prog Brain Res. 2005;150:143-171.
- Nunez PL. Toward a quantitative description of large-scale neocortical dynamic function and EEG. *Behav Brain Sci.* 2000;23(3):371-398; discussion 399-437.
- Bressler SL, Coppola R, Nakamura R. Episodic multiregional cortical coherence at multiple frequencies during visual task performance. *Nature*. 1993;366(6451):153-156.
- McCraty R, Atkinson M, Tomasino D, Bradley RT. The coherent heart: heart-brain interactions, psychophysiological coherence, and the emergence of system-wide order. *Integ Rev.* 2009;5(2):10-115.
- Tiller WA, McCraty R, Atkinson M. Cardiac coherence: a new, noninvasive measure of autonomic nervous system order. *Altern Ther Health Med.* 1996;2(1):52-65.
- Bradley RT, Pribram KH. Communication and stability in social collectives. J Soc Evol Syst. 1998;21(1):29-80.
- McCraty R. The energetic heart: Bioelectromagnetic communication within and between people. In: Rosch PJ, Markov MS, eds. *Bioelectromagnetic Medicine*. New York, NY: Marcel Dekker; 2004:541-562.

- McCraty R, Atkinson M, Tomasino D, Bradley RT. The Coherent Heart: Heart-Brain Interactions, Psychophysiological Coherence, and the Emergence of System-wide Order. Boulder Creek, CA: HeartMath Research Center, Institute of HeartMath; 2006.
- McCraty R, Barrios-Choplin B, Rozman D, Atkinson M, Watkins AD. The impact of a new emotional self-management program on stress, emotions, heart rate variability, DHEA and cortisol. *Integr Physiol Behav Sci.* 1998;33(2):151-170.
- McCraty R, Bradley RT, Tomasino D. The resonant heart. *Shift*. Dec 2004-Feb 2005;(5):15-19.
- McCraty R, Childre D. The grateful heart: The psychophysiology of appreciation. In: Emmons RA, McCullough ME, eds. *The Psychology of Gratitude*. New York, NY: Oxford University Press; 2004:230-255.
- McCraty R, Tomasino D. Emotional stress, positive emotions, and psychophysiological coherence. In: Arnetz BB, Ekman R, eds. *Stress in Health and Disease*. Weinheim, Germany: Wiley-VCH; 2006:342-365.
- McCraty R, Tomasino D. Coherence-building techniques and heart rhythm coherence feedback: new tools for stress reduction, disease prevention, and rehabilitation. In: Molinari E, Compare A, Parati G, eds. *Clinical Psychology and Heart Disease*. Milan, Italy: Springer-Verlag; 2006: 487-509.
- McCraty R, Atkinson M, Tiller WA. New electrophysiological correlates associated with intentional heart focus. *Subtle Energies*. 1993;4(3):251-268.
- McCraty R, Atkinson M, Tiller WA, Rein G, Watkins AD. The effects of emotions on short-term power spectrum analysis of heart rate variability. *Am J Cardiol*. 1995;76(14):1089-1093.
- Isen AM. Positive affect. In: Dalgleish T, Power M, eds. Handbook of Cognition and Emotion. New York, NY: John Wiley & Sons; 1999:522-539.
- Fredrickson BL. Positive emotions. In: Snyder CR, Lopez SJ, eds. Handbook of Positive Psychology. New York, NY: Oxford University Press; 2002:120-134.
- Wichers MC, Myin-Germeys I, Jacobs N, et al. Evidence that moment-to-moment variation in positive emotions buffer genetic risk for depression: a momentary assessment twin study. Acta Psychiatr Scand. 2007;115(6):451-457.
- Mitchell E. Quantum holography: a basis for the interface between mind and matter. In: Rosch PG, Markov MS, eds. *Bioelectromagnetic Medicine*. New York, NY: Marcel Dekker; 2004:145-150.
- Pribram KH. Brain and Perception: Holonomy and Structure in Figural Processing. Hillsdale, NJ: Lawrence Erlbaum Associates, Publishers; 1991.
- Tiller WA, Dibble WE Jr, Kohane MJ. Conscious Acts of Creation: The Emergence of a New Physics. Walnut Creek, CA: Pavior; 2001.
- Bradley RT. Psycholphysiology of Intution: A quantum-holgraphic theory on nonlocal communication. World Future J Gen Evol. 2007;63(2):61-97.
- 31. Marcer P, Schempp W. The brain as a conscious system. Int J Gen Syst. 1998;27:231-248.
- Pribram KH, Bradley R. The brain, the me and the I. In: Ferrari M, Sternberg R, eds. Self-Awareness: Its Nature and Development. New York, NY: The Guilford Press; 1998:273-307.
- Schempp W. Quantum holograhy and neurocomputer architectures. J Math Imag Vision. 1992;2:109-164.
- Luthar SS, Cicchetti D, Becker B. The construct of resilience: a critical evaluation and guidelines for future work. *Child Dev.* 2000;71(3):543-562.
 Umetani K, Singer DH, McCraty R, Atkinson M. Twenty-four hour time domain heart
- Umetani K, Singer DH, McCraty R, Atkinson M. Twenty-four hour time domain heart rate variability and heart rate: relations to age and gender over nine decades. J Am Coll Cardiol. 1998;31(3):593-601.
- Levy BR, Slade MD, Kunkel SR, Kasl SV. Longevity increased by positive self-perceptions of aging. J Pers Soc Psychol. 2002;83(2):261-270.
- Arrone LJ, Mackintosh R, Rosenbaum M, Leibel RL, Hirsch J. Cardiac autonomic nervous system activity in obese and never-obese young men. *Obes Res.* 1997;5(4):354-359.
- Lindmark S, Burén J, Eriksson JW. Insulin resistance, endocrine function and adipokines in type 2 diabetes patients at different glycaemic levels: potential impact for glucotoxicity in vivo. *Clin Endocrinol (Oxf)*. 2006;65(3):301-309.
- Lindmark S, Lönn L, Wiklund U, Tufvesson M, Olsson T, Eriksson JW. Dysregulation of the autonomic nervous system can be a link between visceral adiposity and insulin resistance. *Obes Res.* 2005;13(4):717728.
- Lindmark S, Wiklund U, Bjerle P, Eriksson JW. Does the autonomic nervous system play a role in the development of insulin resistance? A study on heart rate variability in firstdegree relatives of Type 2 diabetes patients and control subjects. *Diabet Med*. 2003;20(5):399-405.
- Saul JP, Arai Y, Berger RD, Lilly LS, Colucci WS, Cohen RJ. Assessment of autonomic regulation in chronic congestive heart failure by heart rate spectral analysis. *Am J Cardiol.* 1988;61(15):1292-1299.
- Beauchaine T. Vagal tone, development, and Gray's motivational theory: toward an integrated model of autonomic nervous system functioning in psychopathology. *Dev Psychopathol.* 2001;13(2):183-214.
- Thayer JF, Hansen AL, Saus-Rose E, Johnsen BH. Heart rate variability, prefrontal neural function, and cognitive performance: the neurovisceral integration perspective on selfregulation, adaptation, and health. *Ann Behav Med.* 2009;37(2):141-153.
- Lehrer P, Vaschillo E, Lu SE, et al. Heart rate variability biofeedback: effects of age on heart rate variability, baroreflex gain, and asthma. *Chest.* 2006;129(2):278-284.
- Foreman R. Organization of visceral input. In: Yaksh TL, Lynch C 3rd, Zapol WM, Maze M, Biebuyck JF, Saidman LJ, eds. *Anesthesia: Biologic Foundations*. Philadelphia, PA: Lippincott-Raven Publishers; 1997:663-683.
- Siegel G, Ebeling BJ, Hofer HW, Nolte J, Roedel H, Klubendorf D. Vascular smooth muscle rhythmicity. In: Miyakawa K, Koepchen HP, Polosa C, eds. *Mechanisms of Blood Pressure* Waves. Tokyo, Japan: Japan Scientific Societies Press; 1984:319-338.
- Langhorst P, Schulz G, Lambertz M. Oscillating neuronal network of the "common brainstem system." In: Miyakawa K, Koepchen HP, Polosa C, eds. Mechanisms of Blood Pressure

Waves. Tokyo: Japan Scientific Societies Press; 1984:257-275.

- Lehrer PM, Vaschillo E, Vaschillo B, et al. Heart rate variability biofeedback increases baroreflex gain and peak expiratory flow. *Psychosom Med.* 2003;65(5):796-805.
- Baselli G, Čerutti S, Badilini F, et al. Model for the assessment of heart period variability interactions of respiration influences. *Med Biol Eng Comput.* 1994;32(2):143-152.
- deBoer RW, Karemaker JM, Strackee J. Hemodynamic fluctuations and baroreflex sensitivity in humans: A beat-to-beat model. *Am J Physiol*, 1987;253(3 Pt 2):H680-H689.
- Cameron OG. Visceral Sensory Neuroscience: Interoception. New York, NY: Oxford University Press; 2002.
- Frysinger RC, Harper RM. Cardiac and respiratory correlations with unit discharge in epileptic human temporal lobe. *Epilepsia*. 1990;31(2):162-171.
- Oppenheimer S, Hopkins D. Suprabulbar neuronal regulation of the heart. In: Armour JA, Ardell JL, eds. *Neurocardiology*. New York, NY: Oxford University Press; 1994:309-341.
- Zhang JX, Harper RM, Frysinger RC. Respiratory modulation of neuronal discharge in the central nucleus of the amygdala during sleep and waking states. *Exp Neurol.* 1986;91(1):193-207.
- Armour JA. Peripheral autonomic neuronal interactions in cardiac regulation. In: Armour JA, Ardell JL, eds. *Neurocardiology*. New York, NY: Oxford University Press; 1994:219-244.
- Armour JA, Kember GC. Cardiac sensory neurons. In: Armour JA, Ardell JL, eds. Basic and Clinical Neurocardiology. New York, NY: Oxford University Press; 2004:79-117.
- 57. Cantin M, Genest J. The heart as an endocrine gland. Sci Am. 1986;254(2):76-81.
- Cantin M, Genest J. The heart and the atrial natriuretic factor. *Endoc Rev.* 1985;6(2):107-127.
 Mukoyama M, Nakao K, Hosoda K, et al. Brain natriuretic peptide as a novel cardiac hormone in humans. Evidence for an exquisite dual natriuretic peptide system, atrial natri-
- uretic peptide and brain natriuretic peptide. *J Clin Invest*. 1991;87(4):1402-1412. 60. Gutkowska J, Jankowski M, Mukaddam-Daher S, McCann SM. Oxytocin is a cardiovas-
- cular hormone. *Braz J Med Biol Res.* 2000;33(6):625-633.
 Huang MH, Friend DS, Sunday ME, et al. An intrinsic adrenergic system in mammalian heart. *J Clin Invest.* 1996;98(6):1298-1303.
- Armour JA. Anatomy and function of the intrathoracic neurons regulating the mammalian heart. In: Zucker IH, Gilmore JP, eds. *Reflex Control of the Circulation*. Boca Raton, FL: CRC Press; 1991:1-37.
- Armour JA. Neurocardiology: Anatomical and Functional Principles. Boulder Creek, CA: HeartMath Research Center, Institute of HeartMath; 2003.
- McCraty R, Atkinson M, Bradley RT. Electrophysiological evidence of intuition: part 1. The surprising role of the heart. *J Altern Complement Med*. 2004;10(1):133-143.
- McCraty R, Atkinson M, Bradley RT. Electrophysiological evidence of intuition: Part 2. A system-wide process? J Altern Complement Med. 2004;10(2):325-336.
- Bradley RT, McCraty R, Atkinson M, Tomasino, D. Emotion self-regulation, psychophysiological coherence, and test anxiety: results from an experiment using electrophysiological measures. *Appl Psychophysiol Biofeedback*. In press.
- McCraty R, Atkinson M, Tomasino D. Impact of a workplace stress reduction program on blood pressure and emotional health in hypertensive employees. J Altern Complement Med. 2003;9(3):355-369.
- Bradley RT, McCraty R, Atkinson M, Tomasino, D. Emotion self-regulation, psychophysiological coherence, and test anxiety: results from an experiment using electrophysiological measures. *Appl Psychophysiol Biofeedback*. In press.
- 69. Childre D, Martin H. The Heart Math Solution. San Francisco, CA: HarperSanFrancisco; 1999.
- Childre D, Rozman D. Overcoming Emotional Chaos: Eliminate Anxiety, Lift Depression and Create Security in Your Life. San Diego, CA: Jodere Group; 2002.
- Childre D, Rozman D. Transforming Stress: The HeartMath Solution to Relieving Worry, Fatigue, and Tension. Oakland, CA: New Harbinger Publications; 2005.
- Bernardi L, Porta C, Spicuzza L, Sleight P. Cardiorespiratory interactions to external stimuli. Arch Ital Biol. 2005;143(3-4):215-221.
- Lehrer PM, Vaschillo E, Vaschillo B. Resonant frequency biofeedback training to increase cardiac variability: rationale and manual for training. *Appl Psychophyisol Biofeedback*. 2000;25(3):177-191.
- Lehrer P, Vaschillo E, Trost Z, France CR. Effects of rhythmical muscle tension at 0.1Hz on cardiovascular resonance and the baroreflex. *Biol Psychol*. 2009;81(1):24-30.
- Vanderbilt D, Young R, MacDonald HZ, Grant-Knight W, Saxe G, Zuckerman B. Asthma severity and PTSD symptoms among inner city children: a pilot study. J Trauma Dissociation. 2008;9(2):191-207.
- Zucker TL, Samuelson KW, Muench F, Greenberg MA, Gevirtz RN. The effects of respiratory sinus arrhythmia biofeedback on heart rate variability and posttraumatic stress disorder symptoms: a pilot study. *Appl Psychophysiol Biofeedback*. 2009;34(2):135-143.
- Siepmann M, Aykac V, Unterdörfer J, Petrowski K, Mueck-Weymann M. A pilot study on the effects of heart rate variability biofeedback in patients with depression and in healthy subjects. *Appl Psychophysiol Biofeedback*. 2008;33(4):195-201.
- Karavidas MK, Lehrer PM, Vaschillo E, et al. Preliminary results of an open label study of heart rate variability biofeedback for the treatment of major depression. *Appl Psychophysiol Biofeedback*. 2007;32(1):19-30.
- Lehrer P, Vaschillo E, Lu SE, et al. Heart rate variability biofeedback: effects of age on heart rate variability, baroreflex gain, and asthma. *Chest.* 2006;129(2):278-284.
- Lehrer P, Smetankin A, Potapova T. Respiratory sinus arrhythmia biofeedback therapy for asthma: a report of 20 unmedicated pediatric cases using the Smetankin method. *Appl Psychophysiol Biofeedback*. 2000;25(3):193-200.
- Lehrer PM, Vaschillo E, Vaschillo B, et al. Biofeedback treatment for asthma. Chest. 2004;126(2):352-361.
- Swanson KS, Gevirtz RN, Brown M, Spira J, Guarneri E, Stoletniy L. The effect of biofeedback on function in patients with heart failure. *Appl Psychophysiol Biofeedback*. 2009;34(2):71-91.
- 81. Luskin F, Reitz M, Newell K, Quinn TG, Haskell W. A controlled pilot study of stress

management training of elderly patients with congestive heart failure. *Prev Cardiol.* 2002;5(4):168-172.

- Hassett AL, Radvanski DC, Vaschillo EG, et al. A pilot study of the efficacy of heart rate variability (HRV) biofeedback in patients with fibromyalgia. *Appl Psychophysiol Biofeedback*. 2007;32(1):1-10.
- McLay RN, Spira JL. Use of a portable biofeedback device to improve insomnia in a combat zone, a case report. *Appl Psychophysiol Biofeedback*. 2009;34(4):319-321.
- Lacey JI. Somatic response patterning and stress: some revisions of activation theory. In: Appley MH, Trumbull R, eds. *Psychological Stress: Issues in Research*. New York, NY: Appleton-Century-Crofts; 1967:14-42.
- Lacey JI, Lacey BC. Some autonomic-central nervous system interrelationships. In: Black P, ed. Physiological Correlates of Emotion. New York, NY: Academic Press; 1970:205-227.
- Lacey JI, Lacey BC. On heart rate responses and behavior: a reply to Elliot. J Pers Soc Psychol. 1974 Jul;30:1-18.
- Ostir GV, Markides KS, Peek MK, Goodwin JS. The association between emotional wellbeing and the incidence of stroke in older adults. *Psychosom Med*, 2001;63(2):210-215.
- Velden M, Wölk C. Pain perception and cardiac activity under hypnosis and relaxation training. Arch Psychol (Frankf). 1987;139(2):107-114.
- Wölk C, Velden M. Detection variability within the cardiac cycle: Toward a revision of the 'baroreceptor hypothesis'. J Psychophysial. 1987;1:61-65.
- Wölk C, Velden M. Revision of the baroreceptor hypothesis on the basis of the new cardiac cycle effect. In: Bond NW, Siddle DA, eds. *Psychobiology: Issues and Applications*. North-Holland: Elsevier; 1989:371-379.
- Ardell JL, Cardinal R, Vermeulen M, Armour JA. Dorsal spinal cord stimulation obtunds the capacity of intrathoracic extracardiac neurons to transduce myocardial ischemia. *Am J Physiol Regul Integr Comp Physiol*. 2009;297(2):R470-R477.
- Ginsberg JP, Berry ME, Powell, DA. Cardiac coherence and PTSD in combat veterans. *Altern Ther Health Med.* 2010;16(4):52-60.
- Lloyd A, Brett D, Wesnes K. Coherence training improves cognitive functions and behavior in children with ADHD. *Alter Ther Health Med.* 2010;16(4):34-42.
- Lehrer P, Karavidas M, Lu SE, Vaschillo E, Vaschillo B, Cheng A. Cardiac data increase association between self-report and both expert ratings of task load and task performance in flight simulator tasks: an exploratory study. *Int J Psychophysiol*. 2010;76(2):80-87.
- Rein G, Atkinson M, McCraty R. The physiological and psychological effects of compassion and anger. J Adv Med. 1995;8(2):87-105.
- McCraty R, Atkinson M, Rein G, Watkins AD. Music enhances the effect of positive emotional states on salivary IgA. *Stress Med.* 1996;12(3):167-175.
- McCraty R, Atkinson M, Tomasino D, Tiller WA. The electricity of touch: detection and measurement of cardiac energy exchange between people. In: Pribram KH, ed. *Brain and Values: Is a Biological Science of Values Possible?* Mahwah, NJ: Lawrence Erlbaum Associates; 1998:359-379.
- McCraty R, Atkinson M, Lipsenthal L, Arguelles AL. New hope for correctional officers: an innovative program for reducing stress and health risks. *Appl Psych Biofeedback*. In press.
- McCraty R, Atkinson M, Lipsenthal L. Emotional Self-regulation Program Enhances Psychological Health and Quality of Life in Patients With Diabetes. Boulder Creek, CA: HeartMath Research Center, Institute of HeartMath; 2000.
- Lehrer P, Carr RE, Smetankine A, et al. Respiratory sinus arrhythmia versus neck/trapezius EMG and incentive inspirometry biofeedback for asthma: a pilot study. *Appl Psychophysiol Biofeedback*. 1997;22(2):95-109.
- Karavidas M. Psychophysiological treatment for patients with medically unexplained symptoms: a randomized controlled trial. *Psychosomatics*. In press.
- 103. Bedell W. A view upstream: a call to action. Altern Ther Health Med. 2010;16(4):26-31.
- Arguelles L, McCraty R, Rees RA. The heart in holistic education. *Encounter: Education for* Meaning and Social Justice. 2003;16(3):13-21.
- Barrios-Choplin B, McCraty R, Cryer B. An inner quality approach to reducing stress and improving physical and emotional wellbeing at work. *Stress Med.* 1997;13(3):193-201.
- McCraty R. Heart-brain Neurodynamics: The Making of Emotions. Boulder Creek, CA: HeartMath Research Center, Institute of HeartMath; 2003.
- McCraty R, Atkinson M, Lipsenthal L, Arguelles L. Impact of the Power to Change Performance Program on Stress and Health Risks in Correctional Officers. Boulder Creek, CA: HeartMath Research Center, Institute of HeartMath; 2003.
- Bradley RT. Charisma and Social Structure: A Study of Love and Power, Wholeness and Transformation. New York, NY: Paragon House; 1987.
- Pribram KH, Bradley R. The brain, the me and the I. In: Ferrari M, Sternberg R, eds. Self-Awareness: Its Nature and Development. New York, NY: The Guilford Press; 1998:273-307.
- Berkman LF, Syme SL. Social networks, host resistance, and mortality: a nine-year followup study of Alameda County residents. *Am J Epidemiol*. 1979;109(2):186-204.
- Hermes GL, Delgado B, Tretiakova M, et al. Social isolation dysregulates endocrine and behavioral stress while increasing malignant burden of spontaneous mammary tumors. *Proc Natl Acad Sci U S A*. 2009;106(52):22393-22398.
- Marmot MG, Syme SL. Acculturation and coronary heart disease in Japanese-Americans. Am J Epidemiol. 1976;104(3):225-247.
- Neser WB, Tyroler HA, Cassel JC. Social disorganization and stroke mortality in the black population of North Carolina. *Am J Epidemiol.* 1971;93(3):166-175.
- Ornstein R, Sobel D. The Healing Brain: Breakthrough Discoveries about How the Brain Keeps Us Healthy. New York, NY: Simon and Schuster; 1987.
- Lynch JJ. A Cry Unheard: New Insights into the Medical Consequences of Loneliness. Baltimore, MD: Bancroft Press; 2000.
- Uchino BN, Cacioppo JT, Kiecolt-Glaser JK. The relationship between social support and physiological processes: a review with emphasis on underlying mechanisms and implications for health. *Psychol Bull*. 1996;119(3):488-531.
- 118. Cohen S, Syme S, eds. Social Support and Health. Orlando, FL: Academic Press; 1985.

- Ornish D. Love and Survival: The Scientific Basis for the Healing Power of Intimacy. New York, NY: HarperCollins Publishers; 1998.
- Barrios-Choplin B, McCraty R, Sundram J, Atkinson M. The Effect of Employee Selfmanagement Training on Personal and Organizational Quality. Boulder Creek, CA: HeartMath Research Center, Institute of HeartMath; 1999.
- 121. HeartMath LLC. Return on Investment. White Paper. May 2009.
- 122. Bradley RT, McCraty R, Atkinson M, Arguelles L, Rees RA, Tomasino D. Reducing Test Anxiety and Improving Test Performance in America's Schools: Results from the TestEdge National Demonstration Study. Boulder Creek, CA: HeartMath Research Center, Institute of HeartMath; 2007.
- Russek LG, Schwartz GE. Energy cardiology: A dynamical energy systems approach for integrating conventional and alternative medicine. *Advances*. 1996;12(4):4-24.
- Morris SM. Facilitating collective coherence: group effects on heart rate variability coherence and heart rhythm synchronization. *Altern Ther Health Med.* 2010 Jul 1 epub.
- Halberg F, Cornélissen G, Otsuka K, et al; the International BIOCOS Study Group. Crossspectrally coherent ~10.5- and 21-year biological and physical cycles, magnetic storms and myocardial infarctions. *Neuro Endocrinol Lett.* 2000;21(3):233-258.
- Halberg F, Cornélissen G, Sothern RB, Katinas GS, Schwartkopff O, Otsuka K. Cycles tipping the scale between death and survival (="life"). Progr Theor Phys Suppl. 2008;173:153-181.
- Tchijevsky AL. Physical factors of the historical process. *Cycles.* 1971;22:11-27.
 Cornélissen G, Halberg F, Schwartkopff O, et al. Chronomes, time structures, for chronobioengineering for a "full life". *Biomed Instrum Technol.* 1999;33(2):152-187.
- Otsuka K, Cornelissen G, Norboo T, Takasugi E, Halberg F. Chronomics and "glocal" (combined global and local) assessment of human life. *Progr Theor Phys Suppl.* 2008;173:134-152.
- Suitbert E. Synchronous bursts of creativity in independent cultures: evidence for an extraterrestrial connection. *Explorer*. 1989;5(12).
- Bancel P, Nelson, R. The GCP event experiment: design, analytical methods, results. J Sci Explor. 2008;22(3):309-333.
- 132. Deyhle A, McCraty R. The Global Coherence Initiative. Energy Magazine. 2010;(40):7-10.